

Trees are important - we need a lot

Trees vary greatly –we need variety

Trees add a lot of color and texture to our scenes

Purchase vs. Make

There are a lot of good pre-made trees available

- -Expensive if you need a lot
- -Most are the same tree to tree
- -Often hard to find just what you want

Many types of trees are easily created

- -Can be time consuming
- Each tree is unique even after making hundreds!
























Take photos of trees in the area you are modeling

Individual trees

Groups of trees

Build trees in bunches

A good group activity (round-robin group)

Vary sizes and shapes

Use several layers of colors - light highlights

Slightly alter colors - include dead or dying branches

& trees & stumps

Plant in odd numbered groupings

Make holes - use toothpicks as place holders

Include miniature trees and "pucker brush"

We will show you a wide variety of model trees - and discuss making them, but we will not cover making a specific tree types

Three basic tree parts:

Trunks

Branches / Armatures

Foliages

Mix and match for a variety of tree types



TRUNKS / BRANCHES / ARMATURES



BRANCHES / ARMATURES / FLOIAGE



CEDAR SHAKE TRUNK, SCRUB PAD ARMATURE, FLOCKING






FURNACE FILTER PINES






TOM BEATON BROOM BRISTLE CONIFERS





JACK WORK / DON MCKENNEY CONIFERS



JACK WORK / DON MCKENNEY CONIFERS

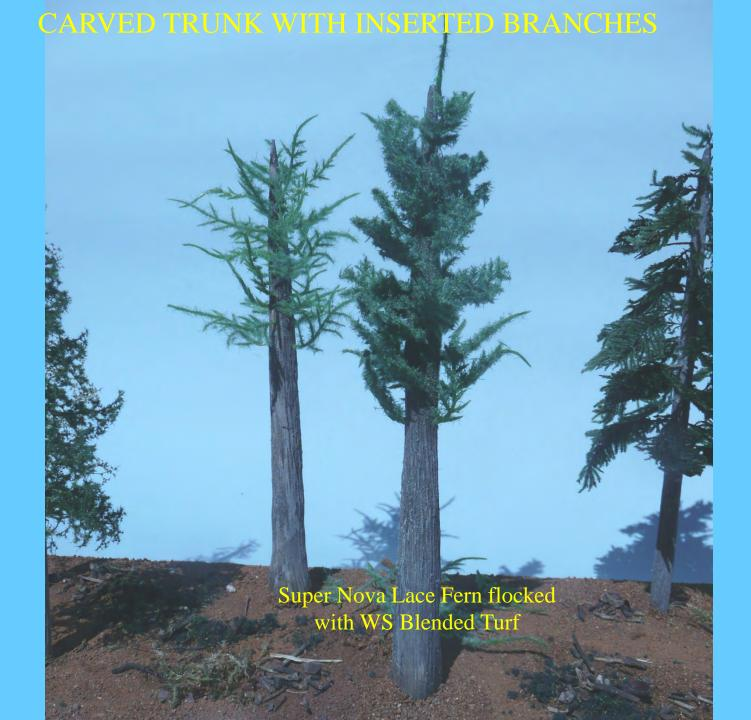


CARVED TRUNK WITH INSERTED BRANCHES



5. - Paul Scoles carved trunk and super tree branches – Create trunks from cedar shakes, cut, sanded to shape, rasped and stained. Drill holes in trunk and add sprigs of super trees to trunk. Flock with Noch Fir Needles #8050. Drill holes in trunk and add individual pieces of plastic Supermova Lace Fern (from craft store); flock above with Woodland Scenics Blended Turf #T49. Drill holes in wood trunk and insert Bragdon's Finescale Forest natural branches.








BOTTLE BRUSH STYLE TREES





DENNIS BROWN STYLE MATURE CONIFERS




DENNIS BROWN STYLE MATURE CONIFERS






WOODLAND SCENICS ARMATURES



WOODLAND SCENICS ARMATURES




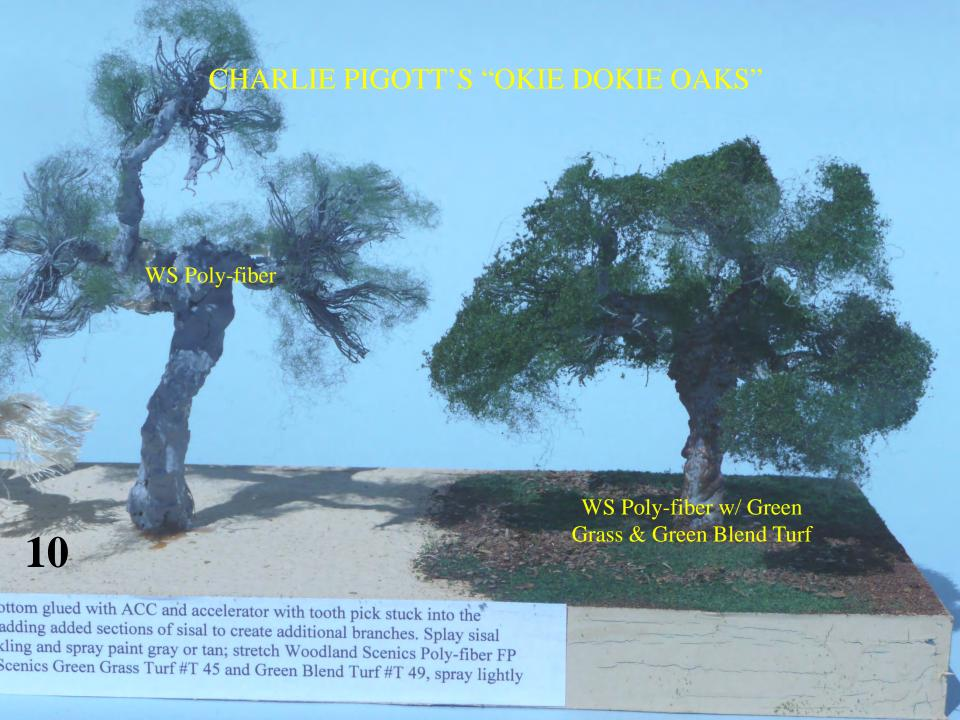
TWISTED WIRE ARMATURE TREES




Sweetwater Poly fiber w/ AMSI WS Clump Foliage -Conifer & Spruce Medium & Light Green AMSI Gray-Green Wire Armature Wire Armature Trees - Start with a piece of stranded wire between #8 and #1. Unravel some of the strands and twist Armature Trees — Start with a piece of stranded wire between #8 and #12 with a piece of stranded wire between #8 and wist and ben. **Trees — Start with a piece of stranded wire between #8 and wist and ben. **Trees — Start with a piece of stranded wire between #8 and with a piece of stranded wire between #8 and with a piece of stranded wire between #8 and with a piece of stranded wire between #8 and with a piece of stranded wire between #8 and with a piece of stranded wire between #8 and with a piece of stranded wire between #8 and #12 with a piece of stranded wire between #8 and #12 with a piece of stranded wire between #8 and #12 with a piece of stranded wire between #8 and #12 with a piece of stranded wire between #8 and #12 with a piece of stranded wire between #8 and wist and ben. **The stranded wire between #8 and #12 with a piece of stranded wire between #8 and wist and ben. **The stranded wire between #8 and #12 with a piece of stranded wire between #8 and wist and ben. **The stranded wire between #8 and #12 with a piece of stranded wire between #8 and #12 with a piece of stranded wire between #8 and #12 with a piece of stranded wire between #8 and #12 with a piece of stranded wire between #8 and #12 with a piece of stranded wire between #8 and with a piece of stranded wire between #8 and #12 with a piece of stranded wire between #8 and #12 with a piece of stranded wire between #8 and #12 with a piece of stranded wire between #8 and #12 with a piece of stranded wire between #8 and #12 with a piece of stranded wire between #8 and #12 with a piece of stranded wire between #8 and #12 with a piece of stranded wire between #8 and #12 with a piece of stranded wire between #8 and #12 with a piece of stranded wire between #8 and #12 with a piece of stranded wire between #8 and #12 with a piece of stranded wire between #8 and #12 with a piece of stranded wire between #8 and #12 with a piece of stranded wire between #8 and #12 with a piece of stranded wire between #8 and #12 with a piece of stranded wire betw 3M Super 77 Spray Adhesive and stick on 14th to 12th Sisal strands by daubing branch. armature tree with Phiobond and flock with broken up pieces of Woodland Scenic armature tree with phiobond and flock with phiobond. Elack with AMSI Confidences.

CHARLIE PIGOTT'S "OKIE DOKIE OAKS"





PIGOTT / SELKIRK DECIDUOUS TREES





PIGOTT / SELKIRK DECIDUOUS TREES



SCENIC EXPRESS SUPER TREES







ADDITIONAL SUPER TREE EXAMPLES





13.+ More Supertrees – Armature flocked with Woodland Scenics Medium Green Turf T45. Supertree armature flocked with Selkirk Dark Green Foliage #102. Supertree armature flocked with JTT Moss Green Fine #TU 1066. Supertree armature flocked with AMSI Conifer Green Medium #452. Supertree armature flocked with Scenic Express Conifer Floor Blend #EXP883B.



Scenic Express Conifer AMSI Conifer Green Floor Blend


NANDINA DOMESTICA FLOWER STALKS (HEAVENLY BAMBOO)







MORE NANDINA DOMESTICA (HEAVENLY BAMBOO)




Add 1/4" - 3/4" Sisal

MORE NANDINA DOMESTICA (HEAVENLY BAMBOO)



SAGE BRUSH ARMATURES








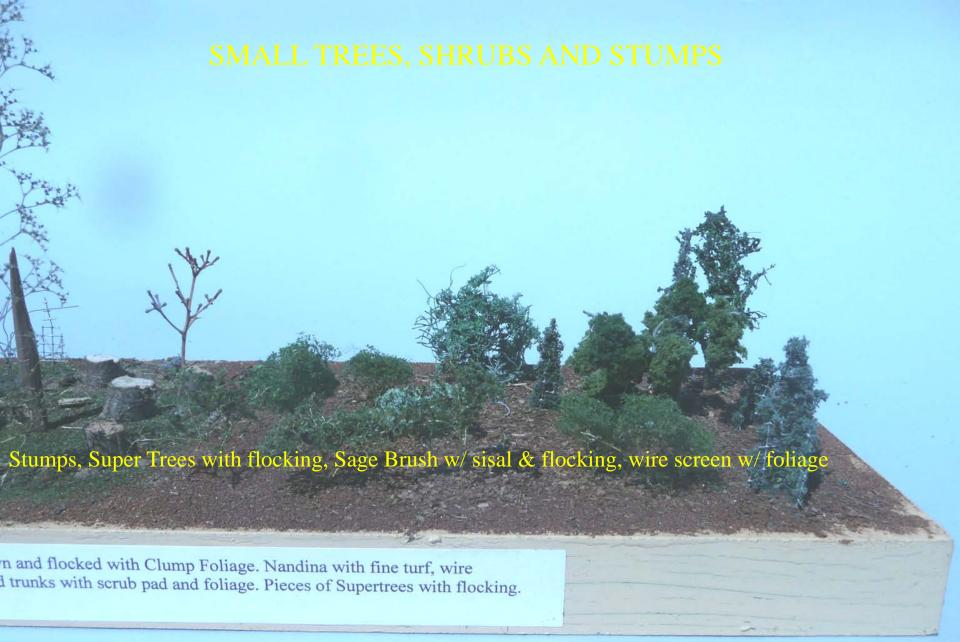
SMALL TREES, SHRUBS AND STUMPS




17. - Small Trees, Shrubs and Stumps – Woodland Scenics Armature cut down and flocked with Clump Foliage. Nandina with fine turf, wire armature with AMSI Gray- Green, Wire Armature with JTT Foliage, carved wood trunks with scrub pad and foliage. Pieces of Supertrees with flocking. Sage Brush with sisal and flocking. Wire screen with foliage.

SMALL TREES, SHRUBS AND STUMPS





BACKGROUND TREES - EARL SMALLSHAW, BUMP CHENILLE, CLUMP FOLIAGE





18

and then smaller clumps added (Mediu

BACKGROUND TREES -

EARL SMALLSHAW, BUMP CHENILLE, CLUMP FOLIAGE



18

